


VINTAGE STYLE

Ultra-matt coatings

rioverdecoatings.com



VINTAGE STYLE Ultra-matt coatings

Shabby Chic effect 04
Stripped effect 10
Patina effect 14
Ethnic effect 18

Effects and colours 23

The colours combinations of the following pages just represent one proposal among the endless possibilities offered by Rio Verde coatings range.

SHABBY CHIC EFFECT









truffle aniseed

truffle mintgreen

marzipan coconut


hazel vanilla

truffle milkshake

SHABBY CHIC EFFECT



Spread the base colour and let it dry off. Apply the wax on the desired points, preferably on protrusions. Apply the contrasting colour. Let it dry off. Remove with scotch brite the upper layer of the coating where the wax was applied. To ensure a better protection, spread a coat of Rio Verde natural decorative oil.







new chic old fashioned memories iconic



STRIPPED EFFECT



Rub the object with a metal brush, following the wood grain. This operation will allow the soft part of the support to be removed. Spread the colour and let it dry off. Sand with 150 grit sand paper. Spread two coats of Rio Verde natural decorative oil.











PATINA EFFECT



Spread the base colour and let it dry off.

Dip a soft cloth in a pinch of contrasting colour.

Spread the coating in order to obtain a patchy glazing. Let it dry off. To ensure a better protection spread a coat of Rio Verde natural decorative oil.





hazel coconut

milkshake hazel

marzipan milkshake


juniper aniseed




raw materials loft living industrial look shades



ETHNIC EFFECT



Spread two colours here and there. Fill the empty spaces with a coloured impregnating stain, preferably of walnut colour. Spread the coatings simultaneously with a soft cloth. Let it dry off. Spread two coats of Rio Verde natural decorative oil.









Soft Refined Tasty

The unique vintage flavour.

They can be freely blended. Vintage style effects of Rio Verde coatings give personality to every location.

EFFECTS

SHABBY CHIC EFFECT

The big classic never stops to amaze. The shabby chic effect gives romantic suggestions or jumps into the contemporary style.

STRIPPED EFFECT

The wood re-emerges.

The stripped effect defines the wood grain through the desired tone.

The colour plays with the matter.

PATINA EFFECT

The delicacy of the antique effect.
The patina effect veils the wood
with impalpable shades. The colours
find themselves, blend and get lost.

ETHNIC EFFECT

The three-tone game.

The ethnic effect is a feelings tracery. The stratification of more tones, which are eroded by the time.







Vintage Prestige coatings propose trendy shades

The tones of the past talking to the modernity.

The timeless pastel colours travel next to the contemporary colours. The possible traceries are endless, in a creative game of extreme furniture customization.

COLOURS

RB 1090 dark cherry RB 1190 milkshake RB 1290 hazel RB 1390 vanilla RB 1490 coconut RB 1590 mintgreen RB 1690 aniseed RB 1790 juniper RB 1890 truffle RB 1990 marzipan

ROMANTIC

SHABBY CHIC EFFECT light


RB 1390 vanilla

RB 1490 coconut

Tring the transfer

SHABBY CHIC EFFECT shadow

STRIPPED EFFECT



CONTEMPORARY SHABBY CHIC

RB 1790 juniper

RB 1890 truffle

GONTEMPONAN	L EFFECT
RB 1090	

dark cherry

STRIPPED EFFECT PATINA EFFECT ETHNIC EFFECT

The colours represented in the sheets are purely as a reference and they can vary according to the type of wood and the application method.

The samples here represented were realised on fir wood.

www.rioverdecoatings.com



Rio Verde is a trademark of Renner Italia

Via Ronchi Inferiore, 34 - 40061 Minerbio (BO) Italia T. +39 051 6618 211 F. +39 051 6606 312 www.renneritalia.com

